

Using Rotary Club Central

Dennis Sanders, DCO District Training Assembly, May 3, 2014



MyRotary

https://www.rotary.org/myrotary/

- Register
- Maintain your profile

Review Site Layout and Content

- Familiarize yourself with the menu structure
- So you know where to find information and reports

Rotary Club Central - Access

- All members can VIEW
- Assigned positions can VIEW all years but only EDIT for assigned year
- District Level; Governor, DGE, AG, Committee Chairs, Executive Secretary
- Club Level; **President, PE, Secretary, Treasurer, Foundation and Membership Chairs**

Rotary Club Central - Identify Roles

- DG/DGE assigns Assistant Governors and assigns clubs to AGs
- IS DONE FOR EACH ASSIGNED YEAR



MyRotary >> Exchange Ideas



My Rotary Exchange Take Action Learning & Reference

EVENTS

Manage

The Rotary Member Foundation News

DISCUSSION GROUPS

Share your experiences and ideas with members around the world. There's a group here for you, no matter what your interest.

Find a Group My Groups Start a Group

COMMUNITY MARKETPLACE

Ideas

International Convention International Assembly **Council on Legislation** Small Meetings Foundation Dinners

CLUB CONNECTIONS

Rotary Clubs Rotaract Clubs Interact Clubs

Staying Connected



MyRotary >> Take Action



My Rotary Exchange Take Action Learning & Reference Manage

The Rotary Foundation

Member News

GIVE

GIVE NOW

Ways to Give **Planned Giving Donor Recognition**

END POLIO

DEVELOP PROJECTS

Ideas

Project Lifecycle Resources Browse completed projects Volunteer on a project Support a project

APPLY FOR GRANTS

Grant Application Tool District Grants Global Grants Packaged Grants Grant Process Qualification Grant Activities Public Image Grants **Original Foundation Grants**

EMPOWER LEADERS

Sponsor a Rotaract club Sponsor an Interact club **Organize a RYLA Event** Create a Scholarship Start an Exchange Support Peace Centers Join a Rotarian Action Group Form a Rotary Fellowship Organize a Rotary Community Corps

Projects and Engagement



MyRotary >> Learning & Reference



Answers to your questions can be found here



MyRotary >> Manage



Clubs leaders will end up here



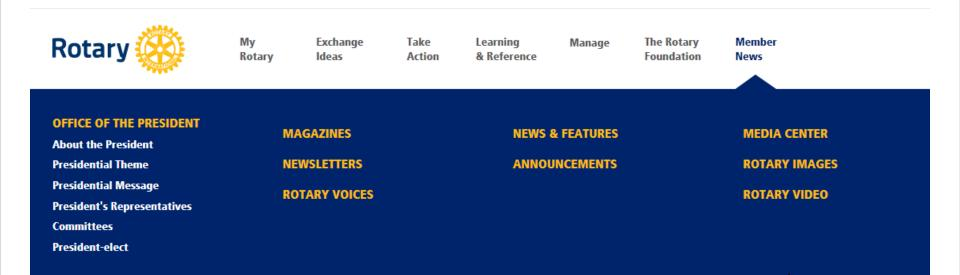
MyRotary >> The Rotary Foundation



Grants and Giving



MyRotary >> Member News



News and Information







Exchange Ideas

Take

Action

Learning & Reference

ing Manage erence The Rotary N Foundation N

Member

GIVE

MY ROTARY



A sample heading

This is just some sample content to take up space. This is just some sample content to take up space. ... read more



MY MESSAGES

Your inbox is currently empty.

Go to messages >

ANNOUNCEMENTS

Download 2013 Convention speeches, reports, and resources 1-JUN-2013

RI Board recognizes new Rotarian Action Groups 6-FEB-2013

See more >

GROUP DISCUSSIONS

MY GROUPS ALL GROUPS

Sorry, no discussions have been started for this group yet.

View My Groups >

SERVICE GOALS SET. 100/6

SERVICE GOALS ACHIEVED: 17%

FOUNDATION GIVING GOALS SET: 100%

FOUNDATION GIVING GOALS ACHIEVED: 50%

ROTARY CLUB CENTRAL

VIEW GOALS

MY PROFILE

Building a profile lets other users know more about you so you can connect about projects and other needs.

GO TO PROFILE

FEATURED LINKS

Annual Report 2012-13

MY GROUPS ALL GROUPS

View My Groups >

Introduction to Rotary Club Central

Entering Goals

District-level Features

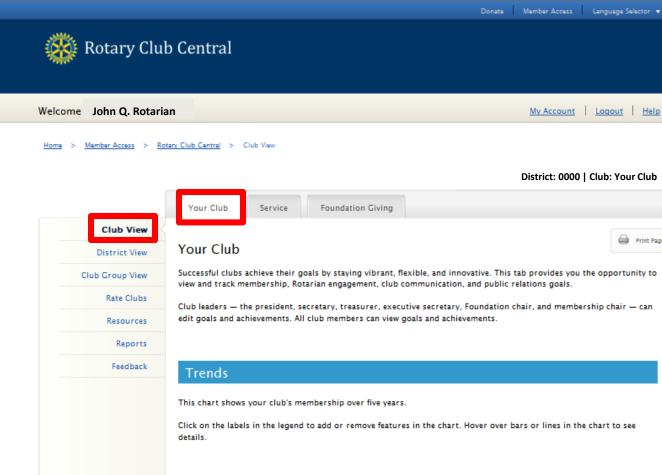
Questions



ROTARY CLUB CENTRAL

- SET GOALS
- TRACK ACCOMPLISHMENTS
- EVALUATE PROGRESS
- RATE CLUBS







Print Page

		Membership	Membership Trends					
	KOT/ THE	ARY INTERNATIONAL* ROTARY FOUNDATION*	Age	- Gender Su	mmary Detail	97% TOTAL RETENTION		
			<u>Total Male : 26</u>	<u>Total Female : 9</u>	<u>Total Not Given : 0</u>	View Detail		
	First Name	Last Name	Birth Year	Age	Gender	YEAR TO DATE		
	Peter	Ackhurst	2001	12	Male	74% (26)		
	Peter	Alder	1965	48	Male	26% (9)		
	Paul	Bunbury			Male	0% (0)		
	Rob	Cox	1909	104	Male			
	Jack	Crompton	1979	34	Male			
	Peter	Dagg			Male			
	Bridget	Daley	1966	47	Female	View Detail		
	Joan	Deeks	1947	66	Female	2013–14 YEAR TO DATE		
	Emilio	Demori	1977	36	Male			
	Ross	Harlow	1939	74	Male	0% (0)		
	Bruce	Hawkshaw	1962	51	Male			
	Les	Lawther			Male			
	Steve	LeClair			Male			
1	Gordon	Leidal			Male			
art 📒	Tim	Lovell			Male			

Gender (3 year trends)

Age Trends (3 year trends)

^ Back to top

		30 JUNE PRIOR Y	/FAR 2012-131	MEMBER GOAL	2012-13 RETENTION G
	1 JULY 2011		30 JUNE 2013 GOAL TOTAL		2012–13 YEAR TO DATE
	290		278		274
Mem	bership Retention	(?)			Ø
	2011-12	2012-13	2013-14		

2012-13 YEAR TO DATE

YEAR TO DATE

Membership Retention

Rotarian Engagement

Club Communication

Public Relations

development programs or activities	NO Data	-	
Members in Rotarian Action Groups	No Data	-	
Members in Rotary Fellowships	No Data	-	
Members in district roles	No Data	-	



100

D

2008-09

Welcome John Q. Rotarian

Home

My Account Logout Help

C

Ret

25%

Dés

2012-15

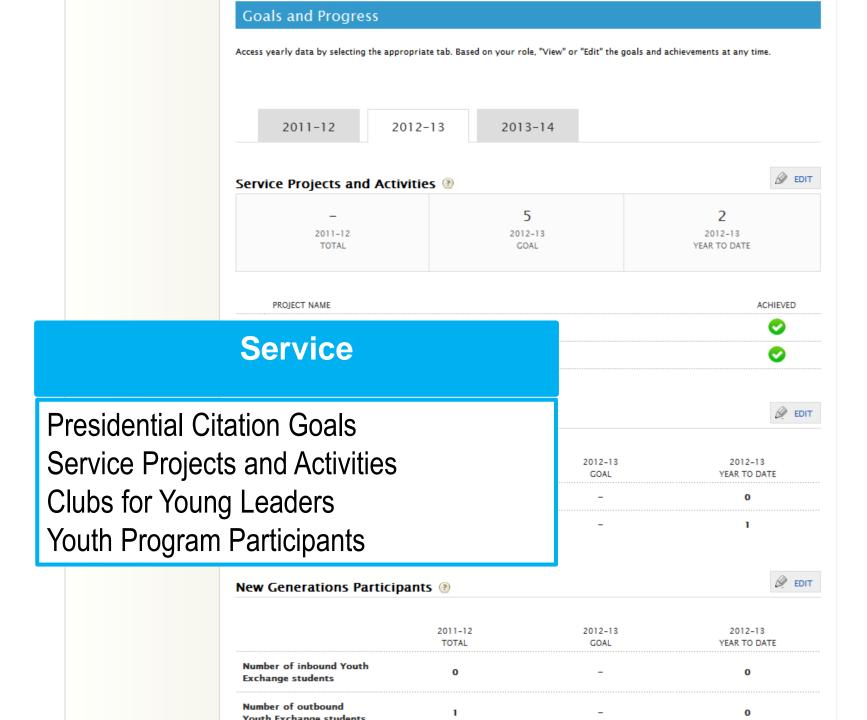
> Member Access > Rotary Club Central > Club View District: 0000 | Club: Your Club Your Club Service Foundation Giving Club View Print Page Your Club **District View** Successful clubs achieve their goals by staying vibrant, flexible, and innovative. This tab provides you the opportunity to Club Group View view and track membership, Rotarian engagement, club communication, and public relations goals. Rate Clubs Club leaders - the president, secretary, treasurer, executive secretary, Foundation chair, and membership chair - can edit goals and achievements. All club members can view goals and achievements. Resources Reports Feedback Trends This chart shows your club's membership over five years. Click on the labels in the legend to add or remove features in the chart. Hover over bars or lines in the chart to see details. Membership Trends 2008 - 13 500 125% 400 100% ership 300 75% emb 200 50% ž

2009-10

2010-11

📕 1 July 🚍 30 June 📕 Goal 🗭 Total Retention

2011-12





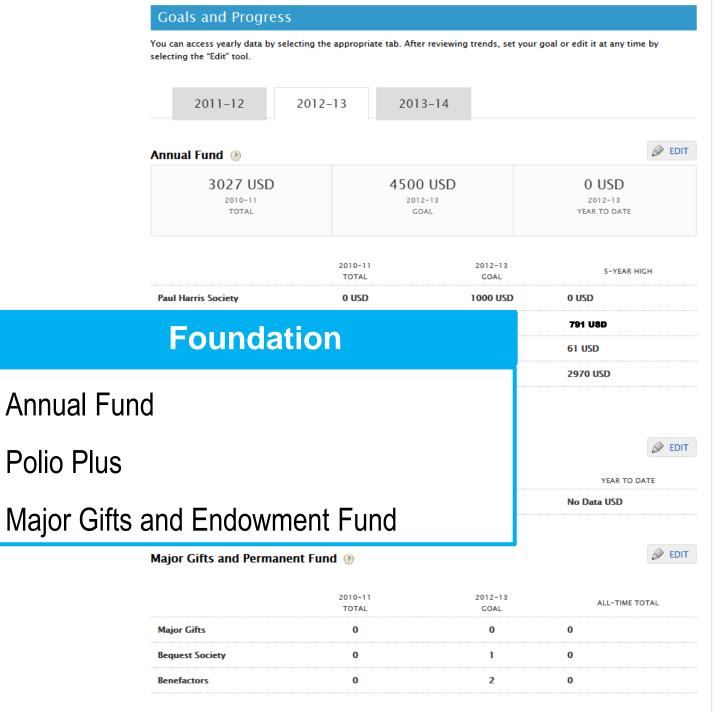
Welcome John Q. Rotarian

Home

My Account Logout Help

> Member Access > Rotary Club Central > Club View District: 0000 | Club: Your Club Your Club Service Foundation Giving Club View Print Page Your Club **District View** Successful clubs achieve their goals by staying vibrant, flexible, and innovative. This tab provides you the opportunity to Club Group View view and track membership, Rotarian engagement, club communication, and public relations goals. Rate Clubs Club leaders - the president, secretary, treasurer, executive secretary, Foundation chair, and membership chair - can edit goals and achievements. All club members can view goals and achievements. Resources Reports Feedback Trends This chart shows your club's membership over five years. Click on the labels in the legend to add or remove features in the chart. Hover over bars or lines in the chart to see details. Membership Trends 2008 - 13 500 125% 400 100% ership 300 75% C emb Ret 200 50% ž 100 25% D Dés 2008-09 2009-10 2010-11 2011-12 2012-15

📕 1 July 🚍 30 June 📕 Goal 🕂 Total Retention





Welcome John Q. Rotarian		My Account Logout Help
<u>Home</u> > <u>Member Access</u> > <u>R</u>	Rotary Club Central > Resources	
	Your Club Service Foundation Giving	
Club View		Print Page
District View	Resources	Print Page
Club Group View	Assess Your Club	
Rate Clubs	 Engage Your Members Run Your Club 	
Resources		
Reports	A seese Manue Chule	
Feedback	Assess Your Club	
	Assessing Club Membership	
	Finding and keeping members	



Welcome John Q. Rotari	An <u>My Account</u> Logout Help	
<u>Home</u> > <u>Member Access</u> >	Rotary Club Central > Reports	
	Your Club Service Foundation Giving	
Club View	Print Page	
District View	Reports	
Club Group View	 Membership Trends District Reports 	
Rate Clubs		
Resources		
Reports	Membership Trends	
Feedback	 Club Member Count by Country and Geographic Area Club Member Count by Zone and District Gender Count by Country and Geographic Area Gender Count by Zone and District 	
	District Reports Clubs in My District New Clubs Charterd by Rotary Year Terminated Clubs by Rotary Year	

5 Year History of Membership Start Figures

	Your Club Service	Foundation Giving							
Club View									
District View	Global View			🖨 Print Pag					
Club Group View		This view provides you the opportunity to see the global impact of club service projects. You can also see how clubs are involved with Ne Generations, including Rotaract and Interact clubs, as well as Youth Exchange and RYLA participants on a global scale.							
Global View	Generations, including Rotaract a	no interact clubs, as well as youth E	xchange and KYLA participants on a	giodal scale.					
Resources									
Reports	Goals and Progress	5							
	Select the year you want to view.								
	2012-13	2013-14 201	4-15						
	Service Projects an	d Activities							
	6% CLUBS WITH GOALS	6962682 PROJECTS SET AS GOAL	0% PROJECTS ACHIEVED	157 PROJECTS ACHIEVED					
			LAST YEAR ACTUAL	CURRENT YEAR ACTUAL					
	Volunteer Hours		163453	88350					
	Volunteers		27218	16864					
				1020995 USD					
	Cash Contribution (USD)		8215620 USD	1020995 USD					

Introduction to Rotary Club Central

Entering Goals

District-level Features

Questions



WHO CAN ENTER GOALS?

CLUB LEVEL

President Secretary Treasurer Foundation Chair Membership Chair Executive Secretary/Director

DISTRICT LEVEL

District Governor *Assistant Governors Committee Chairs Executive Secretary

They can VIEW ALL but ONLY EDIT for their Assigned Rotary Year



Goals and Progress

You can access yearly data by selecting the appropriate tab. After reviewing trends, set your goal or edit it at any time by selecting the "Edit" tool.

2011-12 2	2012-13 2013	3-14		
nnual Fund 🕘				Ø EDI
3027 USD 2010-11 TOTAL	4500 2012 GO	-13	0 USD 2012-13 YEAR TO DATE	
	2010-11 TOTAL	2012-13 GOAL	5-YEAR HI	
Paul Harris Society	0 USD	1000 USD	0 USD	
Sustaining Members	791 USD	1000 USD	791 USD	
Every Rotarian, Every Year	57 USD	1500 USD	61 USD	
Other Contributions	2179 USD	1000 USD	2970 USD	
olioPlus Fund 📀				
				Ø ED
	2011-12 TOTAL	2012-13 GOAL	YEAR TO D	ATE
PolioPlus Fund	1624 USD	1000 USD	No Data USD	
lajor Gifts and Permanen	t Fund 📀			Ø ED
	2010-11 TOTAL	2012-13 GOAL	ALL-TIME TO	DTAL
			_	
-	0	0	0	
Major Gifts Bequest Society	0	0	-	

	Your Club Service Foundation Giving
Club View	
District View	Club Communication
Club Group View	Effective communication strengthens a club's involvement in the community and ensures all members are informed about club activities. Set these goals and report your club achievements throughout the year.
Rate Clubs	
Resources	
Reports	Set and Edit Your Goals
Feedback	
	PREVIOUS YEAR COAL TOTAL

Numeric Monetary (USD) Percentage % Yes / No

	PREVIOUS YEAR	COAL TOTAL
	-	YES 💌
		-
	-	3
		4
current activities	-	YES 💌
		YES 💌
per month	-	4
outside of club meetings	-	

Clear all

Introduction to Rotary Club Central

Entering Goals

District-level Features

Questions



	Your Club Service Foundation Giving Output Portland Portland Portland Portland Portland	
Club View	Portland Pearl	
District View	Your Club Portland-Westside Salem Sa	
Club Group View	Successful clubs achieve their goals by staying vibrant, flexible, and innovative. This tab p track membership, Rotarian engagement, club communication, and public relations goals. <u>Seaside</u>	
Rate Clubs	Sheridan	1
Resources	Club leaders — the president, secretary, treasurer, executive secretary, Foundation chair, Sherwood and achievements. All club members can view goals and achievements. Silverton	
Reports	South Salem Southeast Portland Southwest Pacific County-Peninsul	aſ
Feedback	Trends Southwest Portland Stayton Area	
	This chart shows your club's membership over five years. Tigard Breakfast Tillamook	
	Click on the labels in the legend to add or remove features in the chart. Hover over bars Vancouver Vancouver Metro Sunset	
	Membership Trends 2008 - 13 500	

	Your Club Servic	e Foundation (Siving					
Club View						Print Pa		
District View	District Summary	View						
Club Group View		It's important for district leaders to understand the course the district's clubs are taking to reach their goals. This summ includes goal and achievement figures to show the district's progress. District leaders can see individual club goals and						
Rate Clubs	by clicking "View."	-						
Resources								
Reports	Trends							
Feedback								
	Annual Fund							
	98% CLUBS WITH GOALS	215308 2012-13 GO			88% UB PARTICIPATION	154910 USD 2012-13 YEAR TO DATE		
		CLUBS WITH GOALS	2012-1	13 GOAL	ACTUAL CLUB PARTICIPATION	2012–13 YEAR TO DATE		
	Paul Harris Society	0%	- l	USD	35%	31049 USD		
	Sustaining Members	6%	1160	O USD	76%	75140 USD		
	Every Rotarian, Every Year	10%	651(0 USD	65%	36858 USD		

	Your Club S	ervice Foundation G	iving						
Club View					A				
District View	Track the Club	Track the Clubs in Your District							
Club Group View		View the goals and progress for all clubs in the district. Use the drop-down menus to select the category and support District leaders can edit club goals on behalf of a club by clicking "View."							
Rate Clubs	District leavers can equi	t club goals on behall of a club	by clicking view.						
Resources									
Reports	2011-12	2012-13	2013-14						
Feedback	VIEW DATA FOR: Mer	nbership Retention 💌	VIE	W SUPPORTING GOAL: Choose C)ne				
	Membership Re	tention							
	CLUB NAME	CLUB GROUP	<u>GOAL</u>	GOAL PROGRESS					
	Atlantis	Area G	-	12	<u>View</u>				
	Atlantis Sunrise	Area J	-	61	View				
	Sesame Street	Area J	-	21	<u>View</u>				
	Gotham	Area C	-	16	<u>View</u>	=			
	Metropolis	Area Q/R	-	15	<u>View</u>				
	Metropolis Sunset	Area K	-	38	<u>View</u>				
	Tattooine	Area O	-	30	<u>View</u>				
	Twin Peaks	Area E	-	17	<u>View</u>				
	Greendale	Area N	-	29	View	-			

	Your Club Service Foundation Giving						
Club View	🖨 Print P						
District View	Club Group View						
Club Group View	Club Group View shows assistant governors information about the goals and achievement for their assigned clubs. If there are no club groups in the drop-down menu, contact your district governor. District leaders can see individual club goals and progress by clicking						
Rate Clubs	"View."						
Resources							
Reports	Goals and Progress						
Feedback	Some text can go here						
	2011-12 2012-13 2013-14						
	Area D Area E Area F Area G Area H 100% 55						
	CLUBS WI Area I GOAL ACTUAL CLUB PARTICIPATION 2012-13 YEAR TO DATE Area J Area K Area L Area M						
	Area N Area O Area P Area Q/R						

100%

54

Existing members

retained

	Your Club Serv	ice Foundation	Giving		
Club View					Print P
District View	Track the Clubs in Your District				
Club Group View	View the goals and progres District leaders can edit clu			enus to select the categor	y and supporting goal.
Rate Clubs			, , , , , , , , , , , , , , , , , , , ,		
Resources					
Reports	2011-12	2012-13	2013-14		
Feedback					
	VIEW DATA FOR: Membership Retenti		VIEW SU	One 💌	
	Membership Rete	ntion			
	CLUB NAME	CLUB GROUP	GOAL	GOAL PROGRESS	
	Metropolis	Area A	-	22	<u>View</u>
	Twin Peaks	Area A	_	12	View

Area A

_

21

<u>View</u>

Greendale

	Donate Member Access Language Selector 🔻
🥸 Rotary Club Central	
Welcome John Q. Rotarian	My Account Logout Help

Home > Member Access > Rotary Club Central > Rate Clubs

Club View District View Rate Clu	bs	Pri				
Rate Clubs their clubs. Resources District gove	District governors and assistant governors rate clubs to inform Rotary International about the overall effectiveness of their clubs. District governors can view ratings and comments for all clubs. Assistant governors can view ratings and comments for clubs in their club group.					
Feedback	Excellent	This club is strong and vibrant, and members are consistently engaged in club activities.				
****	Good	This club is informed and engaged but could increase its effectiveness.				
*****	Satisfactory	This club functions properly but could improve in several areas.				
*****	Needs improvement	This club needs significant assistance.				
*****	Nonfunctional	This club has failed to meet the policy established by the RI Board for a functioning Rotary club.				
		functioning Rotary club.				
seen on ✓ District than 1	y by the district governor a governors will confirm and June .	functioning Rotary club. vernors may also submit comments about each club. Ratings and comments nd assistant governor; they are not visible to the clubs . submit ratings once all the clubs in the district have been rated, no later				
seen on ✓ District than 1	ly by the district governor a governors will confirm and	vernors may also submit comments about each club. Ratings and comments nd assistant governor; they are not visible to the clubs.				

Clubs in Your District

2011-12

2012-13

AG's Enter Club Visit Remarks Here

CLUB NAME	CLUB GROUP	GOVERNOR VISIT	2011-12 RATING	RATE	COMMENTS	
Atlantis Details	Area G	V	*****	0 ** ***		×
Atlantis Sunrise Details	Area J	2	*****	0*****	Q	
Sesame Street Details	Area J		*****	0*****	Q	
Gotham <u>Details</u>	Area C	V	****	0****	Q	
Metropolis <u>Details</u>	Area Q/R	v	*****	0 *** **	Q	
Twin Peaks <u>Details</u>	Area K	V	****	0*****	<u>e</u>	
Greendale <u>Details</u>	Area O		*****	0*****	9	🔻

2013-14

Governor Confirm Rating

By confirming these ratings, you indicate to Rotary International that each club has been visited and/or rated for the current Rotary year. These ratings will be kept on file.

Introduction to Rotary Club Central

Entering Goals

District-level Features

Questions

